



MP-1000C

General Features

- Engine (CCEC Cummins KTA38-G2A), Radiator
 40°C max, belt driven fans, with safety guard
- 24V charge alternator
- Alternator (Stamford, Leroy Somer & Mecc Alte for option), single bearing alternator IP23, insulation class H/H
- Skid and vibration isolators
- Dry type air filter, fuel filter, oil filter
- Main line circuit breaker
- Permanent Magnet Generator (PMG)
- Standard control panel
- Four 12V batteries, rack and cable
- Ripple flex exhaust pipe, exhaust siphon, flange, industrial muffler

PHOTO FOR REFERENCE ONLY



Technical Data

Output Frequency 50 Hz Rated Speed 1500RPM

Prime Power 910KVA/728KW Standby Power 1000KVA/800KW

Rated Voltage 400/230V

Phase 3

Power Factor 0.8

Fuel Consumption 100% Load 199L/Hr

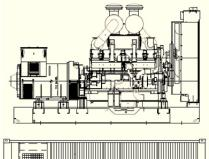
Fuel Consumption 75% Load 154L/Hr

Fuel Consumption 50% Load 110L/Hr


Operation Altitude ≤1500m

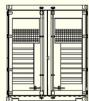
Ambient Temperature ≤40°C











Dimension and Weight

Open Frame	Soundproof
	ISO 20ft HQ
4300	6058
2060	2438
2445	2896
7250	12250
	4300 2060 2445





MP-1000C

Engine Specification

Manufacturer / Model: CCEC Cummins KTA38-G2A, 4-cycle Air Intake System: Turbo, Air/Water Cooling Fuel System: PT type fuel pump, EFC Cylinder Arrangement: 12 in V Displacement: 38L Bore and Stroke: 159*159 (mm) 14.5:1 Compression Ratio: Rated RPM: 1500rpm 895KW Max. Standby Power at Rated RPM: Governor Type: Electronic Intake Air Flow: 1067L/s 2995L/s **Exhaust Gas Flow:** Exhaust Temperature: 521℃ Max Back Pressure: 10kPa Max Intake Restriction: 6.23kPa Total Oil Capacity: 135.1L Oil Consumption: ≤4g/kwh Coolant Capacity - Engine Only: 123.8L Thermostat: 82-93℃ Max Water Temperature: 104℃

Alternator Specification

Manufacturer / Model: STAMFORD S6L1D-D4

Number of Phase: 3

Connecting Type: 3 Phase and 4 Wires, "Y" type connecting

Number of Bearing: 1

Protection Grade: IP23

Exciter Type: Brushless, self-exciting

Insulation Class, Temperature Rise: H/H
TIF: <50

THF: <2%

Voltage Regulation, Steady State: $\leq \pm 1\%$ Alternator Capacity: 940KVA

Alternator Efficiencies: 95.0%

Air Cooling Flow: 1.42m³/s





MP-1000C

Control System

Standard Deepsea DSE6020 Auto Mains Failure Control Panel

- Manual or Auto Start Module for single genset applications.
 Designed to work with electronic and non-electronic engines,
 providing advanced engine monitoring and protection features.
- Includes a back-lit icon LCD display which shows the status of the engine at all times. Monitors engine speed, frequency, voltage and run hours and also displays the warning and shutdown status.
- Includes extensive outputs and inputs making this product ideal for a wide variety of applications. It can either be programmed using the front panel or by using DSE PC software.



Optional Deepsea DSE7320 Auto Mains Failure Control Panel

- Auto Mains (Utility) Failure Control Module suitable for a wide variety of single genset applications.
- Displays warnings, shutdown and engine status info on the back-lit LCD screen, illuminated LEDs, remote PC. Monitors the mains (utility) supply. Includes USB, RS232 and RS485 ports for system expansion.
- Compatible with electronic and non-electronic engines and offer flexible inputs, outputs and engine protections to meet extensive industry requirements.
- Includes enhanced event and performance monitoring, remote communications to reduce engine wear. It can either be programmed using the front panel or by using DSE PC software.



Optional Deepsea DSE8610 Auto Paralleling Control Panel

- Synchronizing Auto Start Control Module for multi-genset load share system, designed to synchronize up to 32 gensets including electronic and non-electronic engines.
- Monitors the genset and indicates operational status and fault conditions, automatically starting or stopping the engine on load demand or fault condition.
- System alarms are annunciated on the LCD screen, illuminated LED and audible sounder.
- Records 250 events log for maintenance. Extensive monitoring, metering and protection features are included as well as comprehensive communication and system expansion options.
- Using DSE PC Software allows alteration of the operational sequences, timers, alarms with all communication ports active.







MP-1000C

Options

Engine

- Water Jacket Preheater
- Water Separator
- Oil Pump
- Oil Preheater
- Battery Charger

Alternator

- Anti Condensation Heater
- Winding Temp Sensor

Fuel System

- Daily Fuel Tank
- External Fuel Tank
- Auto Fuel Filling System
- Fuel Level Sensor

Control System

- Auto Remote Control Panel
- AMF Function Control Panel
- Auto Paralleling Control Panel
- Auto Transfer Switch (ATS)
- ABB breaker

Available Voltages

- 440/254V
- 415/240V
- 380/220V

Reference Standards

Generator Set: ISO 8528, CE

Engine: ISO 3046, BS 5514, DIN 6271

Alternator: BS EN 60034, IEC34, BS5000, NEMA MG1-32, VDE 0530, CSA C22.2-100, AS1359

Warranty

Mega Power provides a full line of brand new and high quality products. Each and every unit is strictly factory tested.

Warranty is according to our standard conditions: A. 15 months, counted on the day Mega sold to the first buyer; B. One year after installation; C. 1000 running hours (accumulated); subject to the earlier one. Service and spare parts are available from Mega Power or distributors in your location.